


# CONVEYORS PRODUCT OVERVIEW



CUSTOMIZED PACKAGING SOLUTIONS









/ GREEN DEAL | A new philosophy

Conveyors



# NEW CONFIGURATION DRIVE UNITS

World-wide assistance and reliability

- + Efficiency
- Power required = 33% energy saving




### NEW SIDE CONTAINMENT PANELS AND PIVOTS IN DIE-CAST ALUMINIUM

- + Mechanical strength and sturdiness
- + Improved dispersion of electrostatic charges
- Environmental impact


### **NEW BELT SPECIFICATIONS**

- + Quality and longer product life cycle
- Less plastic waste

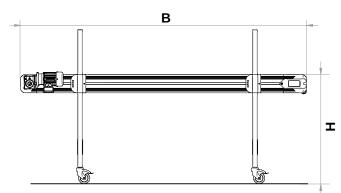




# **N-PA** | Flat conveyor







### **DRIVE UNIT**

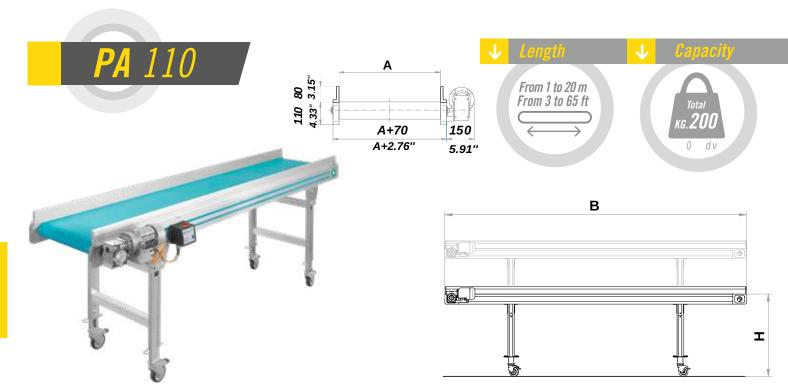
- O **Power:** 0.12 kW
- O **Speed:** 3.5 m/min fixed 137.80"/min fixed
- Voltage: 110V / 50-60 Hz standard;
  different voltage upon request

### **CONVEYOR BELT**

- > PU coating hardness: 92 Shore A
- O Contact temperature: -10 + 110°C / 14 to 230°F
- O Operating temperature: -10 + 90°C / 14 to 194°F

### 

max 940 mm / 37.00" max 6000 mm / 236.22" max 1200 mm / 47.24"



### **DRIVE UNIT**

O **Power:** 0.12 kW

O **Speed:** 4.5 m / min fixed - 177.17" / min fixed

O Voltage: 110V / 50-60 Hz standard;

different voltage upon request

### **CONVEYOR BELT**

O PU coating hardness: 92 Shore A

O Contact temperature: -10 + 110°C / 14 to 230°F

Operating temperature: -10 + 90°C / 14 to 194°F

# A B H

min 100 mm / 3.94" min 600 mm / 23.62" min 200 mm / 7.87" max 2000 mm / 78.74" max 20 m / 787.40" max 2000 mm / 78.74"



# PAR

# Conveyor with adjustable upper **section**

### $\rightarrow$ ROBOTICS





A +7 150 A+2.7 5.91

B= max 5000 | 196.85

O **Power:** 0.12 kW

Speed: 4.5 m / min fixed - 177.17" / min fixed

Voltage: 110V / 50-60 Hz standard; different voltage upon request

O High-grip belt in PVC

min 100 mm / 3.94" min 600 mm / 23.62"

min 600 mm / 23.62"

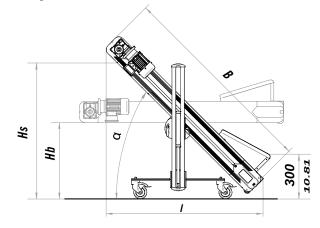
max 1200 mm / 47.24"

max 5000 mm / 196.85"

max 1000 mm / 39,37"

N-TR

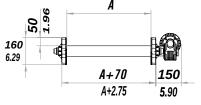
# Adjustable incline conveyor



### NEXT TO IMM







O **Power:** 0.12 kW

O **Speed:** 3.5 m - 11.48ft / min. fixed

Voltage: 110V / 50-60 Hz standard;

different voltage upon request

O PU belt: with h 35mm/1.37" slats,

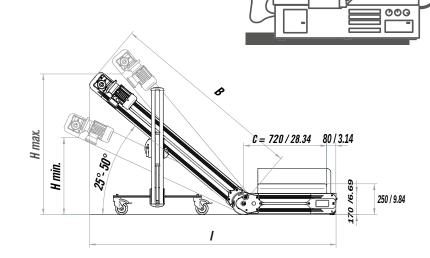
pitch 400 mm/15.74"

	A	<u>                                     </u>	<u>()</u>	Hb	HS
N-TR 3/15	3 <u>40 mm / 13.38</u> "	<u>1500 mm/59.05</u> "	0°- 45°	5 <u>50 mm/21.65</u> "	900 mi
N TD 2/00			00 400		

nm/35.43" *N-TR 3/20* 340 mm / 13.38" 2000 mm/78.74' 0°- 40° 550 mm/21.65" 1100 mm/43.30" N-TR 3/25 340 mm / 13.38" 2500 mm/98.42 0°-35° 550 mm/21.65" 1250 mm/49.21" 0°-45° 550 mm/21.65" 900 mm/35.43" N-TR 4/15 440 mm / 17.32" 1500 mm/59.05' 0°-40° N-TR 4/20 440 mm / 17.32" 2000 mm/78.74" 550 mm/21.65" 1100 mm/43.30" N-TR 4/25 0°-35° 440 mm / 17.32" 550 mm/21.65" 1250 mm/49.21" 2500 mm/98.42° 0°-40° N-TR 5/20 540 mm / 21.25" 2000 mm/78.74 550 mm/21.65" 1100 mm/43.30" N-TR 5/25 0°-35° 540 mm / 21.25" 2500 mm/98.42' 550 mm/21.65" 1250 mm/49.21" N-TR 5/30 0°-30° 540 mm / 21.25" 3000 mm/118.11' 550 mm/21.65" 1350 mm/53.14"







Power: 0.12 kW

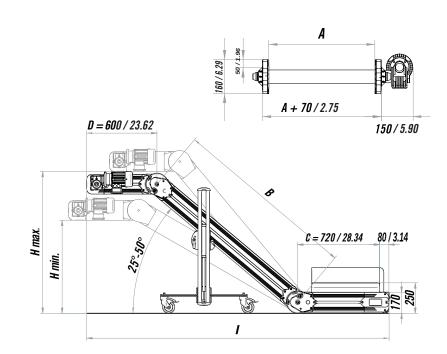
O **Speed:** 3.5m - 11.48ft / min fixed

Voltage: 110V / 50-60 Hz standard; different voltage upon request

O **PU belt:** with h 35mm/1.37" slats, pitch 400mm/15.74"

**NOTE:** Dim. Max B+C = 6000 mm / 236.22"

N-CPR.0 N-CPR.1 N-CPR.2 N-CPR.3	240mm / 9.44" 340mm / 13.30"	1500mm / 59.05" 1500mm / 59.05" 1800mm / 70.86" 2000mm / 78.74"	550mm / 21.65" 550mm / 21.65" 650mm / 25.59" 750mm / 29.52"	1000mm / 39.37" 1000mm / 39.37" 1250mm / 49.21" 1400mm / 55.11"	2000mm / 78.74" 2000mm / 78.74" 2250mm / 88.58" 2400mm / 94.48"
N-CPR.4		2000mm / 78.74"	750mm / 29.52"	1400mm / 55.11"	2400mm / 94.48"



O **Power:** 0.12 kW

O **Speed:** 3.5m - 11.48ft / min fixed

Voltage: 110V / 50-60 Hz standard;

different voltage upon request

O **PU belt:** with h 35mm/1.37" slats, pitch 400mm/15.74"

**NOTE:** Dim. Max B+C = 6000 mm / 236.22"

N-CPTR.0 140mm / 5.51" 1500mm / 59.05" 550mm / 21.65" 1000mm / 39.37" 2000mm / 78.74" N-CPTR.1 <u>240mm / 9.44</u>" 1500mm / 59.05" 550mm / 21.65" 1000mm / 39.37" 2000mm / 78.74" N-CPTR.2 340mm / 13.30" 1800mm / 70.86" 650mm / 25.59" 1250mm / 49.21" 2250mm / 88.58" N-CPTR.3 750mm / 29.52" 1400mm / 55.11" 2400mm / 94.48' N-CPTR.4 750mm / 29.52" 1400mm / 55.11" 2400mm / 94.48'


# **BELTS** | Finishing details



O STD SMOOTH BELT IN PU




O SMOOTH BELT IN PU WITH SLATS



O HIGH-GRIP BELT IN PU



O WHITE BELT IN PU WITH SLATS



O BLUE BELT IN PU WITH SPONDAFLEX



O WHITE BELT IN PU WITH SPONDAFLEX



### Finishing details

### O STANDARD PLASTIC BELT



O STANDARD METAL BELT (HIGH-GRIP)



O GREY PLASTIC BELT



O SMOOTH METAL BELT




O Torque wrench



- to test the tension of PLASTIC AND METAL BELTS
- CHECK TIMING: see instruction and maintenance manual


O HIGH-GRIP PERFORATED METAL BELT



### O PERFORATED PLASTIC BELT



O METAL MESH BELT





### PHOTO GALLERY

Standard logics functionalities installed in the top control panel between conveyor and robot.

### 01 ROBOT/PULSE Program

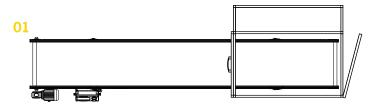
- A robot releases the product on the conveyor and sends a voltage-free A/C signal to the control panel, activating the belt.
- Run time of the conveyor is adjustable.
- When the run time ends, the conveyor stops and waits for the next signal from the robot.

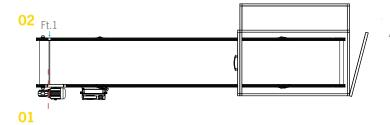
### 02 ROBOT/PUI SE Program + Photocell Ft 1

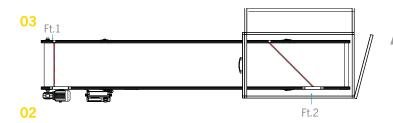
- In addition to program 01, a photocell is positioned at the end of the conveyor as an overflow function.
- When the product enters its visual field, the photocell Ft.1 sends a signal to the control panel which activates the alarm and stops the conveyor.

### 03 ROBOT/PULSE Program + Photocell Ft.1 and Ft.3

• In addition to programs 01 and 02, there is a third photocell Ft.2 that checks the robot deposit area for any obstruction. If any object is detected, the robot movement is disabled.







03



### PA Conveyor working with a robot

- The photo shows the installation of a PA conveyor on a IMM connected to two robots.
- The application accumulates the products one on top of each other in a determined number of rows.
   Advancement of the conveyor is timed by the control panel (see program 01).

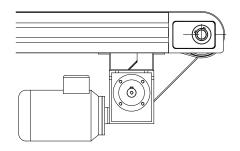


# STANDARD HEADS

### Options for PA conveyors

### T1

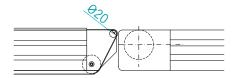
- · Head roller diameter 120 mm.
- Used with products with dimensions greater than the width of the conveyor.
- The belt runs above the conveyor main side frame.





### **T2**

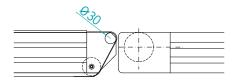
- Head roller diameter 20 mm.
- This solution facilitates the passage of small products from one conveyor to another.






### **T3**

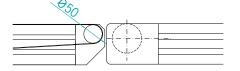
- · Head roller diameter 30 mm.
- This solution facilitates the passage of small products from one conveyor to another.





### **T4**

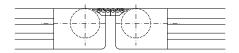
- Head roller diameter 50 mm.
- This solution facilitates the passage of small products from one conveyor to another.






### **T5**

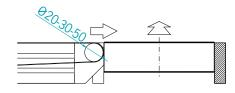
- · Head roller complete with roller inserts.
- This solution facilitates the passage of small products from one conveyor to another as long as the surface of the product resting on the conveyor is perfectly flat.






### **T6**

- Example of orthogonal passage between two conveyors.
- This option requires the product shape information to better optimize "product conveying"

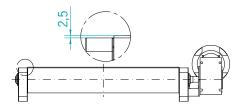






### S<sub>1</sub>

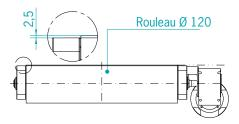
- PA without side panels.
- Used when workers are directly above the conveyor.
- When the product width is greater than that than the conveyor belt and it is removed before reaching the end of the conveyor gear motor assembly.



← Only for PA

### **S2**

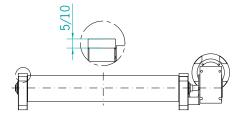
- PA without side panels and with motor under the belt.
- For conveying products with dimensions greater than the conveyor width.



← Only for PA

### **S3**

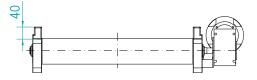
- PA with side panels made of 5/10 mm thick Polyzene plate.
- This solution is for large size and high speed products that require a minimum containment on the belt.



← Only for P/

### **S4**

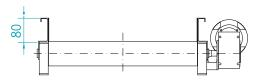
- PA with h. 40 mm side panels.
- Solution proposed when side panels are required, limiting the height of the conveyor.



← PA and PA-180

### **S5**

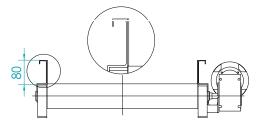
- PA with h. 80 mm side panels.
- Solution for allowing top installation of:
- protective polycarbonate or aluminium sheet guards;
- tunnel for cooling the product.





### **S6**

- PA with h. 80 mm Teflon-coated side panels.
- Solution for a fragile product where even the slightest contact with the aluminium side panels can damage it.



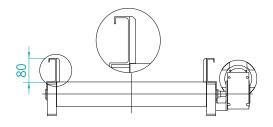
← Only for PA



### SIDE PANELS

### **S7**

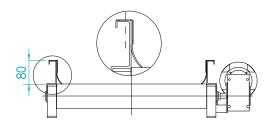
- 80 mm h. side panels with polyzene inner cladding.
- Solution for food/pharmaceutical products when contact with non-FDA approved surfaces is needed.



 $\leftarrow$ 

### **S8**

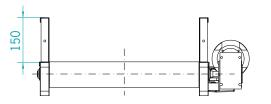
- Side panels made of AISI 304 stainless steel h. 80 mm complete with shim strip.
- Solution to be proposed when the food/ pharmaceutical product must not come in contact with non-FDA surfaces.
- The shim strips ensure side sealing between the sides and the belt.



**←** 

### **S9**

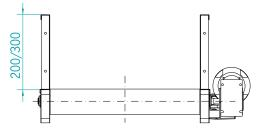
- Side panels made of AISI 430 stainless steel h. 150 mm.
- For conveying products in large sizes and/ or quantities.



**←** 

### **S10**

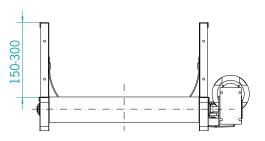
- Side panels made of AISI 430 stainless steel h. 200/300 mm.
- For conveying products in large sizes and/ or quantities.



+

### **S11**

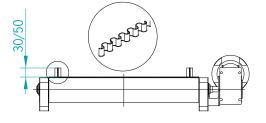
- Sides made of AISI 430 stainless steel
  h. 150/200/300 mm complete with shim strips.
- For conveying products in large sizes and/ or quantities.
- The shim strips ensure side sealing between the sides and the belt.



4

### S12

- Belt with lateral Sponda flex.
- Solution for small, sharp or thin part.

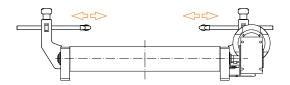


 $\leftarrow$ 



### **S13**

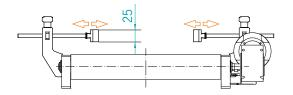
- Polyzene side panels adjustable for width.
- For conveying and guiding containers and/ or products of different dimensions.



+

### **S14**

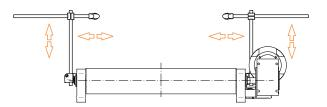
- Polyzene side panels adjustable for width.
- For conveying and guiding containers and/ or products of different dimensions.



**←** 

### **S15**

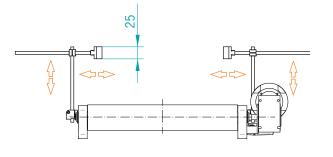
- Polyzene side panels which can be adjusted for width and height.
- For conveying and guiding containers and/ or products of different dimensions.



4

### **S16**

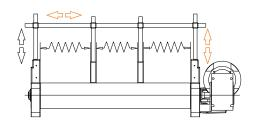
- Polyzene side panels which can be adjusted for width and height.
- For conveying and guiding loose medium and large sized products.



+

### **S17**

- Central partitions which can be adjusted for height and width.
- For conveying different products at the same time without mixing them.



4

